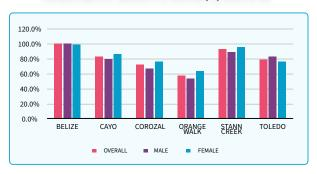
Student-Teacher Ratio by level and Urban/Rural location

EDUCATION LEVEL	LOCATION			
EDUCATION LEVEL	AVG.	URBAN	RURAL	
PRESCHOOL	18	19	16	
PRIMARY	19	19	20	
SECONDARY	17	16	17	

## Repetition & Dropout Rates by Level & Sex

FDUCATION LEVEL	REPETITION RATE		DROPOUT RATE			
EDUCATION LEVEL	AVG.	MALE	FEMALE	AVG.	MALE	FEMALE
PRIMARY	7.0%	7.7%	6.3%	0.6%	0.7%	0.5%
SECONDARY	9.0%	11.0%	7.1%	9.6%	11.1%	8.2%

### Transition Rate from Standard VI to Secondary by District & Sex



Full-time Vocational/Technical & Adult & Continuing Education (ACE) Enrolment by District

DISTRICT	ITVET	ACE	
BELIZE	119	304	
CAYO	274	179	
COROZAL	55	144	
<b>ORANGE WALK</b>	254	37	
STANN CREEK	68	182	
TOLEDO	69	53	
TOTAL	839	899	

Ministry of Education, Culture, Science & Technology

# EDUCATION QUICK FACTS

2022-2023



Policy, Planning, Research & Evaluation Unit



 $\searrow$ 

edustats@moe.gov.bz



(501)-203-6486



Corner St. Thomas and Joseph Streets (Second flat - Former CET Building) Belize City, Belize





here are 223 pre-primary, 314 primary schools, 63 secondary schools, and 11 junior colleges in the country of Belize.

Teaching in our schools are 395 pre-primary teachers, 3,353 primary school teachers, 1,407 secondary school teachers, and 279 junior college teachers.

Enrolled in our school system are 7,007 pre-primary students, 59,505 Primary school students, 22,014 secondary school students, 4,268 students in junior colleges, and 4,644 at the universities.

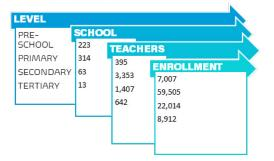
73.7% of pre-primary teachers, 88.5% of primary school teachers, and 68.4% of secondary school teachers are trained.

The repetition rate is 7.0% for primary schools and 9.0% for secondary schools.

The dropout rate is 0.6% for primary schools and 9.6% for secondary schools.

84.8% of our standard six students transition from primary to secondary schools.


Number of Schools, Teachers & Students by Level




Number of Schools by Level & District

DISTRICT	PRESCHOOL	PRIMARY	SECONDARY	TERTIARY
BELIZE CAYO COROZAL ORANGE WALK STANN CREEK TOLEDO	46 48 37 28 32 32	59 78 42 45 34 57	19 17 6 8 6 7	3 4 3 1 2

Number of Primary School Classrooms by District



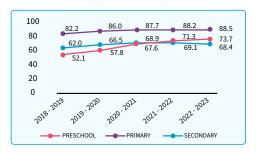
Enrolment by Level & Sex



### Number of Teachers by Level & District

DISTRICT	PRESCHOOL	PRIMARY	SECONDARY	TERTIARY
BELIZE	125	856	450	116
CAYO	80	882	330	400
COROZAL	45	388	146	71
<b>ORANGE WALK</b>	45	463	154	18
STANN CREEK	54	381	178	37
TOLEDO	46	383	149	0

### Percentage of Trained teachers by Level



## Percentage of Trained teachers by District & Level

