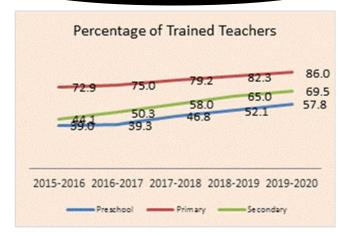
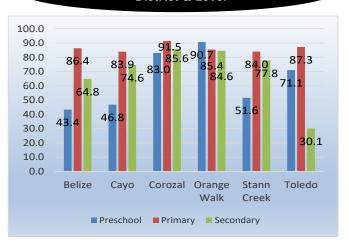

Percentage of Trained teachers by Level



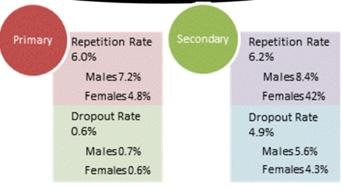
Percentage of Trained teachers by District & Level



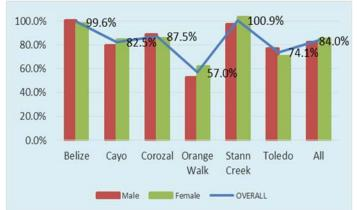
Student-Teacher Ratio by level and Urban/Rural location



Repetition & Dropout Rates by Level & Sex



Transition Rate from Standard VI to Secondary by District & Sex



Full-time Vocational/Technical & Adult & Continuing Education (ACE)
Enrollment by District

| •Belize •Cayo •Corozal •Orange Walk •Stann Creek •Toledo •ITVET •ACE •494 •494 •113 •238 •27 •136 •77 | - |
|--|---|
| •Cayo •192 •113 •Corozal •61 •238 •Orange Walk •333 •27 •Stann Creek •86 •136 | |
| •Corozal •61 •238 •Orange Walk •333 •27 •Stann Creek •86 •136 | |
| •Orange Walk •Stann Creek •86 •136 | |
| •Stann Creek •86 •136 | |
| | |
| •Toledo •56 •77 | |
| | |
| ●Total ●856 ●1085 | |
| | |
| | |

Ministry of Education, Youth, Sports & Culture

Belize

2.019-2.02.0

Education Quick

Facts

Policy, Planning, Research, G Evaluation Unit (PPRE)

Corner St. Thomas and St. Joseph Streets (Second flat-Former CET Building) Belize City, Belize

Phone: (501)-203-6486 Fax: (501)-223-5705

E-mail: edustats@moe.gov.bz

There are 228 preschools, 310 primary schools, 61 secondary schools, and 11 junior colleges in the country of Belize.

Teaching in our schools are 412 preschool teachers, 3,418 primary school teachers, 1,456 secondary school teachers, and 281 junior college teachers.

Enrolled in our school system are 7,312 preschool students, 64,834 Primary school students, 22,280 secondary school students, 4,617 students in junior colleges, and 5,516 at the universities.

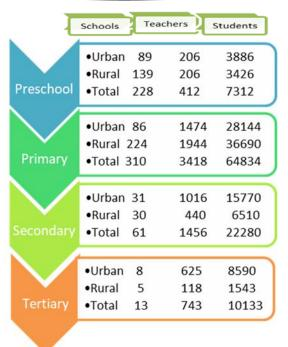
57.8% of preschool teachers, 86.0% of primary school teachers, and 69.5% of secondary school teachers are trained.

The repetition rate is 6.0% for primary schools and 6.2% for secondary schools.

The dropout rate is 0.6% for primary schools and 4.9% for secondary schools.

84.0% of our standard six students transition from primary to secondary schools.

Number of Schools, Teachers & Students by Level and Urban/Rural



Number of Schools by Level & District

| District | Preschool | Primary | Secondary | Tertiary |
|---|---------------------------------|--|------------------------------|----------------------------|
| Belize Cayo Corozal Orange Walk Stann Creek Toledo | •52 •48 •37 •26 •34 | •59 •77 •42 •42 •34 •56 | •18 •17 •6 •8 •6 | •3 •4 •3 •1 •2 |

Enrollment by Level & Sex

Primary

• 64834 Total 33689 Male 3623 Female

• 64834 Total 33677 Male 31157 Female

• 22280 Total 10662 Male 11618 Female

Tertiary

• 10133 Total 3764 Male 6369 Female

Number of Teachers by Level & District

| BZ 136 | ■ BZ 895 | BZ 480 | BZ 115 |
|---------------|----------|----------|------------------|
| CY 79 | CY 870 | CY 339 | CY 48 |
| € CZ 47 | E CZ 400 | E CZ 146 | <u>8</u> CZ 61 |
| S OW 43 | E OW 479 | 6 OW 156 | 🞖 ow 15 |
| ₫ SC 62 | SC 374 | ₿ SC 189 | . <u>호</u> SC 42 |
| TL 45 | TL 400 | TL 146 | J TL 0 |

Number of Primary School Classrooms by District & Urban/ Rural Location

| District | Belize | Cayo | Corozal | Orange Walk | Stann Creek | Toledo All | |
|----------|--------|------|---------|----------------|----------------|----------------|-----|
| OVERALL | 718 | 771 | 360 | 419 | 337 | 378 29 | 983 |
| Urban | 526 | 333 | 85 | 129 | 92 | 50 1 2 | 215 |
| Rural | 192 | 438 | 275 | 290 | 245 | 328 1 7 | 768 |